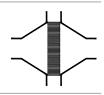
▲ KTO Armaturen GmbH

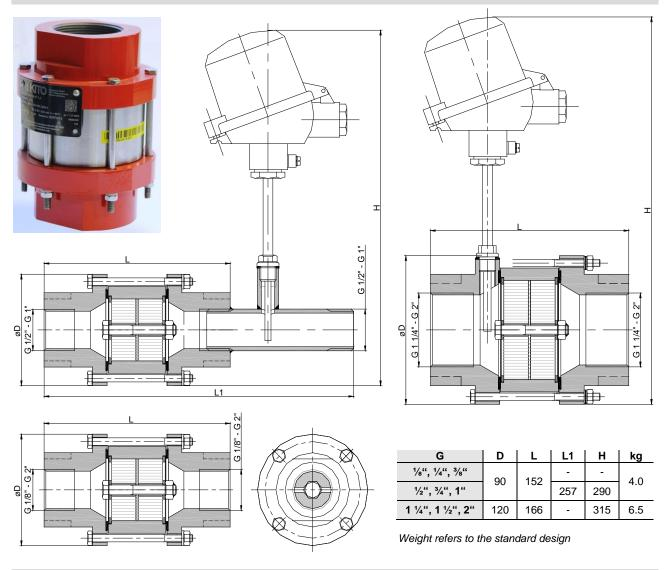
Type sheet Bi-directional in-line detonation flame arrester, short-time burning proof KITO[®] RG-Det4-IIB3-...-1.2 KITO[®] RG-Det4-IIB3-...-1.2-T (-TT)



Application

For installation into pipes to the protection of vessels and components against stable detonation of flammable liquids and gases. Tested and approved as detonation flame arrester type 4. Approved for all substances of explosion groups IIA1 to IIB3 with a maximum experimental safe gap (MESG) ≥ 0.65 mm. Bi-directionally working in pipes, whereby an operating pressure of 1.2 bar abs. and an operating temperature of 60 °C must not be exceeded. All sizes are tested against "stabilized burning" and withstand this up to a max. burn time BT ≤ 6.0 min. To detect a "stabilized burning" a temperature sensor must be installed at each endangered side. Mounting is acceptable in any position, in horizontal as well as in vertical pipes.

Dimension (mm)



Example for order

KITO® RG-Det4-IIB3-1 ¼"-1.2-T (design with threaded connection G 1 ¼" and a temperature sensor)

Type examination certificate to EN ISO 16852 and CE-marking in accordance to ATEX-Directive 2014/34/EU

KITO Armaturen GmbH)

Grotrian-Steinweg-Str. 1c

+49 (0) 531 23000-10 D-38112 Braunschweig www.kito.de

VAT Reg.No DE812887561

info@kito.de \bowtie

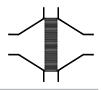
+49 (0) 531 23000-0

G 27 N 05-2018 Date: Created: Abt. Doku KITO Design subject to change

page 1 of 2

▲ KTO Armaturen GmbH

Type sheet Bi-directional in-line detonation flame arrester, short-time burning proof KITO[®] RG-Det4-IIB3-...-1.2 KITO[®] RG-Det4-IIB3-...-1.2-T (-TT)



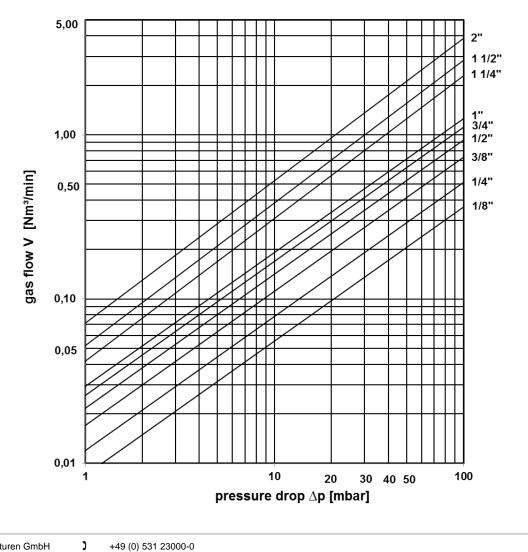
Design

	standard	optionally
housing	steel	stainless steel mat. no. 1.4571
gasket	HD 3822	PTFE
KITO [®] -flame arrester element	completely interchangeable	
KITO [®] -casing / KITO [®] -grid	stainless steel mat. no. 1.4301 / 1.4310	stainless steel mat. no. 1.4571 / 1.4571
bolts / nuts	A2	A4
temperature sensor -not for connection G 1/6"- 3/6"-		PT 100, connection ¼", 1.4571
connection	thread connection	

Performance curves

Flow capacity V based on air of a density $\rho = 1.29 \text{ kg/m}^3$ at T = 273 K and atmospheric pressure p = 1.013 mbar. For other gases the flow can be approximately calculated by

$$\dot{\mathbf{V}} = \mathbf{V}_{\mathrm{b}} \cdot \sqrt{\frac{\rho_{\mathrm{b}}}{1.29}} \ or \qquad \dot{\mathbf{V}}_{\mathrm{b}} = \mathbf{V} \cdot \sqrt{\frac{1.29}{\rho_{\mathrm{b}}}}$$



KITO Armaturen GmbH " Grotrian-Steinweg-Str. 1c +49 (0) 531 23000-10 D-38112 Braunschweig

www.kito.de VAT Reg.No DE812887561

info@kito.de \bowtie

G 27 N Date: 05-2018 Created: Abt. Doku KITO Design subject to change

page 2 of 2