

Type sheet

Bi-directional in-line detonation flame arrester

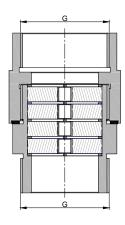
KITO® FS-Det4-IIC-...-1.2

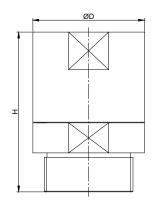


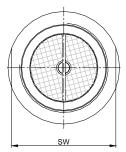
Application

Installation into pipelines as inline detonation flame arrester e. g. for the protection of ignition gas lines or measuring devices. Applicable for all materials of the explosion groups IIA1 up to IIC with a maximum experimental safe gap (MESG) < 0.5 mm. Operating from both sides, for a maximum operating pressure of 1.2 bar abs. and a maximum operating temperature of 60 °C.

Dimension (mm)







thread	D	Н	SW	kg
G 1⁄2"	35	69	30	0.4
G ¾"	40	69	36	
G 1"	45	69	41	0.6
G 1 ¼"	55	107	50	
G 1 ½"	60	107	55	
G 2"	75	107	70	2.0

Weight refers to the standard design

Example for order

KITO® FS-Det4-IIC-1"-1.2

(design with threaded connection G 1")

Type examination certificate to EN ISO 16852 and C-marking in accordance to ATEX-Directive 2014/34/EU

page 1 of 2

 KITO Armaturen GmbH
 J
 +49 (0) 531 23000-0

 Grotrian-Steinweg-Str. 1c
 ≡
 +49 (0) 531 23000-10

 D-38112 Braunschweig
 ≡
 www.kito.de

 VAT Reg.No DE812887561
 □
 info@kito.de

Date: 05-2018
Created: Abt. Doku KITO
Design subject to change



Type sheet

Bi-directional in-line detonation flame arrester **KITO**[®] **FS-Det4-IIC-...-1.2**



Design

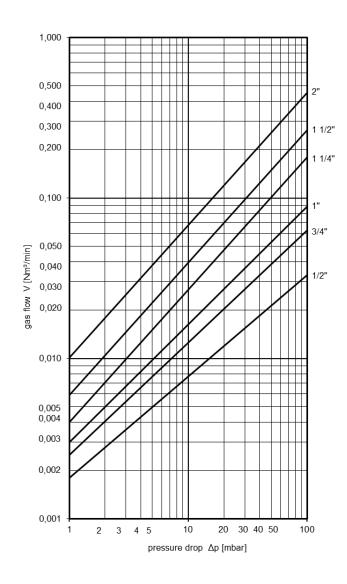
	standard	optionally	
housing	stainless steel mat. no. 1.4571		
gasket	PTFE		
KITO [®] -grid	stainless steel mat. no. 1.4571		
interlayer	stainless steel mat. no. 1.4571		
connection	thread inside and outside		

Performance curves

Flow capacity V based on air of a density $p = 1.29 \text{ kg/m}^3$ at T = 273 K and atmospheric pressure p = 1.013 mbar. For other gases the flow can be approximately calculated by

$$\dot{V} = \dot{V}_b \cdot \sqrt{\frac{\rho_b}{1.29}} \text{ or } \dot{V}_b = \dot{V} \cdot \sqrt{\frac{1.29}{\rho_b}}$$

$$\dot{\mathbf{V}}_{b} = \dot{\mathbf{V}} \cdot \sqrt{\frac{1.29}{\rho_{b}}}$$



page 2 of 2

info@kito.de

 \bowtie