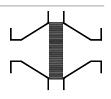
KITO Armaturen GmbH

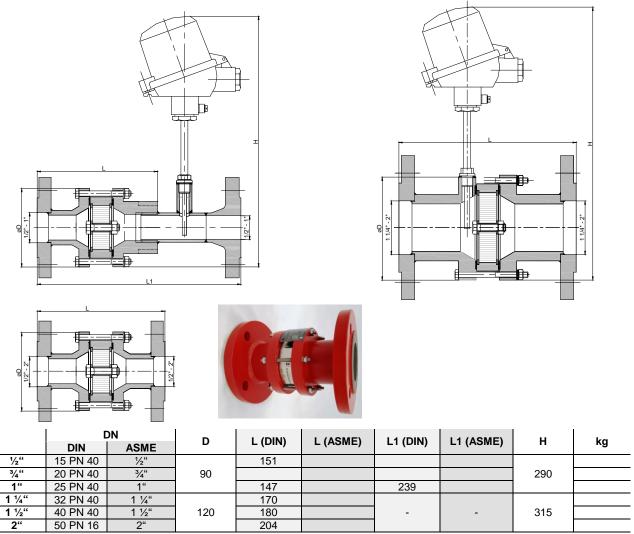
Type sheet Bi-directional in-line deflagration flame arrester, short-time burning proof KITO[®] RG-Def-IIA-...-1.2 KITO[®] RG-Def-IIA-...-1.2-T (-TT) - design with flange connection -



Application

For installation into pipes to the protection of vessels and components against deflagration of flammable liquids and gases. Approved for all substances of explosion groups IIA1 to IIA with a maximum experimental safe gap (MESG) > 0.9 mm. Bi-directionally working in pipes, whereby an operating pressure of 1.2 bar abs. and an operating temperature of 60 °C must not be exceeded. The distance between a potential ignition source and the flame arrester must not exceed 50 times the inner pipe diameter. All sizes are tested against "stabilized burning" and withstand this up to a max. burn time BT ≤ 30.0 min. To detect a "stabilized burning" a thermocouple must be installed at each endangered side. Mounting is acceptable in any position, in horizontal as well as in vertical pipes.

Dimension (mm)



Weight refers to the standard design

Example for order

KITO[®] RG-Def-IIA-1 ¼"-1.2-T DN 32

(design with flange connection DN 32 PN 40 and a temperature sensor)

Type examination certificate to EN ISO 16852 and CE-marking in accordance to ATEX-Directive 2014/34/EU

KITO Armaturen GmbH

-) +49 (0) 531 23000-0 +49 (0) 531 23000-10
- Grotrian-Steinweg-Str. 1c www.kito.de
- D-38112 Braunschweig
- VAT Reg.No DE812887561 info@kito.de \bowtie

H 41.0 N 05-2018 Date: Created: Abt. Doku KITO Design subject to change

page 1 of 2

▲ KTO Armaturen GmbH

oroof

Type sheet

Bi-directional in-line deflagration flame arrester, short-time burning proof KITO[®] RG-Def-IIA-...-1.2 KITO[®] RG-Def-IIA-...-1.2-T (-TT)

- design with flange connection -

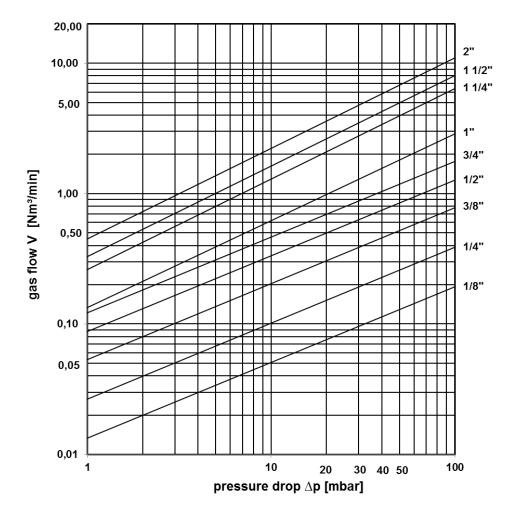
Design

	standard	optionally
housing	steel	stainless steel mat. no. 1.4571
gasket	HD 3822	PTFE
KITO [®] -flame arrester element	completely interchangeable	
KITO [®] -casing / KITO [®] -grid	stainless steel mat. no. 1.4301 / 1.4310	stainless steel mat. no. 1.4571 / 1.4571
bolts / nuts	A2	A4
temperature sensor		PT 100, connection ¼", 1.4571
flange connection	EN 1092-1 type B1	ASME B16.5 Class 150 RF

Performance curves

Flow capacity V based on air of a density ρ = 1.29 kg/m³ at T = 273 K and atmospheric pressure p = 1.013 mbar. For other gases the flow can be approximately calculated by

$$\dot{\mathbf{V}} = \dot{\mathbf{V}}_{\mathrm{b}} \cdot \sqrt{\frac{\rho_{\mathrm{b}}}{1.29}} \ or \qquad \dot{\mathbf{V}}_{\mathrm{b}} = \dot{\mathbf{V}} \cdot \sqrt{\frac{1.29}{\rho_{\mathrm{b}}}}$$



page 2 of 2

KITO Armaturen GmbH Grotrian-Steinweg-Str. 1c D-38112 Braunschweig

VAT Reg.No DE812887561

- → +49 (0) 531 23000-0
 → +49 (0) 531 23000-10
- www.kito.de
- info@kito.de

H 41.0 N Date: 05-2018 Created: Abt. Doku KITO Design subject to change