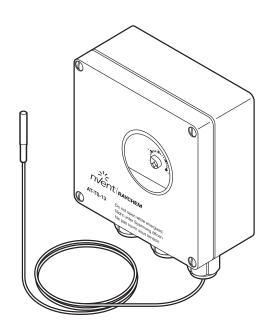


TERMOSTAT AT-TS-13 / AT-TS-14



nVent RAYCHEM AT-TS thermostats provide temperature control in safe area. The temperature set point can be checked through a window in the lid. LED's are providing an indication when cables are energized (Heating ON) or when the temperature sensor is defect (sensor break or sensor short-circuit).

The temperature sensor has a length of 3 meter and can be shortened for ambient sensing operating. Direct connection of the heating cable is possible. Connection kits need to be ordered separately. The thermostat is available in 2 temperature ranges.

GENERAL

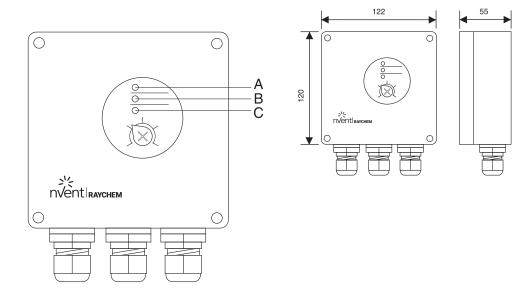
nVent RAYCHEM AT-TS-13	nVent RAYCHEM AT-TS-14
Ordinary area, outdoors	Ordinary area, outdoors
230 Vac +10% -15% 50/60 Hz	230 Vac +10% -15% 50/60 Hz
16 A, 250 Vac	16 A, 250 Vac
2.5 mm ²	2.5 mm ²
0.6 K to 1 K	0.6 K to 1 K
±1K at 5°C (calibration point)	2 K at 60°C (calibration point)
SPST (normally open)	SPST (normally open)
−5°C to +15°C	0°C to +120°C
	230 Vac +10% -15% 50/60 Hz 16 A, 250 Vac 2.5 mm ² 0.6 K to 1 K ± 1 K at 5°C (calibration point) SPST (normally open)

HOUSING

Temperature setting	inside	inside
Exposure temperature	-20°C to +50°C	-20°C to +50°C
Ingress protection	IP65 according to EN 60529	IP65 according to EN 60529
Entries	1 x M20 for supply cable (Ø 8-13 mm) 1 x M25 for heating element (Ø 11-17 mm) 1 x M16 for the sensor	1 x M20 for supply cable (Ø 8-13 mm) 1 x M25 for heating element (Ø 11-17 mm) 1 x M16 for the sensor
Material	ABS	ABS
Lid fixing	nickel-plated quick release screws	nickel-plated quick release screws
Mounting	SB-110 and SB-111 or surface mount	SB-110 and SB-111 or surface mount

APPROVALS





- A Green LED Heating cable on
- B Red LED Sensor break
- C Red LED Sensor short-circuit

TEMPERATURE SENSOR

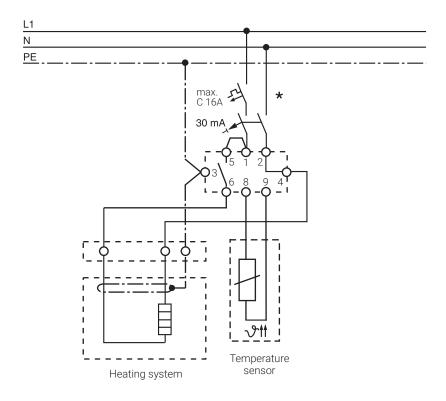
	AT-TS-13	AT-TS-14
Туре	PTC KTY 83-110	PTC KTY 83-110
Length sensor cable	3 m	3 m
Diameter sensor cable	5.5 mm	5.5 mm
Diameter sensor head	6.5 mm	6.5 mm
Sensor material	PVC	Silicone
Max. exposure temperature sensor cable	80°C	160°C

The sensor cable may be extended to a maximum of 100 m using a 2-conductor wire with a cross-section of 1.5 mm². The sensor cable should be shielded if it is laid in cable ducts or in the vicinity of high-voltage carrying cables. The shield of the extension cable should be grounded at the controller end only.

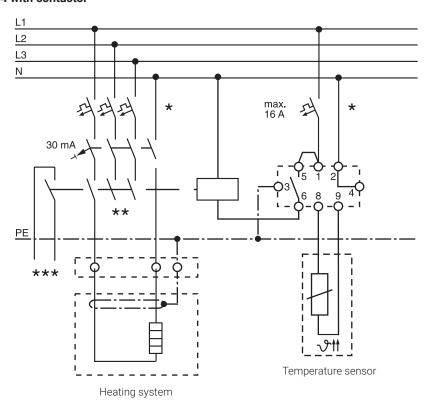
OUTPUT PARAMETERS

Alarm on LED	Green LED: Heating Cable ON Red LED: Sensor break Red Led: Sensor short-circuit	Green LED: Heating Cable ON Red LED: Sensor break Red Led: Sensor short-circuit
ORDERING DETAILS		
Part description	AT-TS-13	AT-TS-14
PN (Weight)	728129-000 (0.44 kg)	648945-000 (0.44 kg)
ACCESSORIES		
PA Reducer	Reducer M25 (M)/M20 (F)	Reducer M25 (M)/M20 (F)
PN	184856-000	184856-000
Spare temperature sensor	HARD-69	HARD-69
(AT-TS-13 and AT-TS-14)	(Max. exposure temperature 160°C)	
PN (Weight)	133571-000 (180 g)	133571-000 (180 g)

AT-TS-13 or AT-TS-14



AT-TS-13/14 with contactor



- Two- or four-pole electrical protection by circuit-breaker may be needed for local circumstances, standards and regulations
- Depending on the application, one- or three-pole circuit-breakers or contactors may be used
 Optional: Potential-free circuit-breaker for connection to the BMS