


chainfix strain relief | Introduction



igus® chainfix strain relief. Flexible, secure and fast.

Strain relief from igus® is specifically developed for use in e-chains® and dynamic applications. The combination of polymer strain relief components and chainflex® cable materials offers maximum holding force and very high service life for the cables. For a wide variety of applications, igus® offers the best solution with respect to cost and benefits; from the CFXL strain relief for long travels in harsh environments, or the new CFU honeycomb strain relief for fast assembly to the CFN chainfix nuggets for simple and inexpensive strain relief. igus® chainfix strain relief components have been successfully used in thousands of applications around the world for years.



Available from stock. Ready to ship in 24 - 48hrs.*

*The delivery times indicated correspond to the average time until the ordered goods are dispatched.

chainfix strain relief systems | Selection table

·profile - standa	rd and for heavy-duty applications	Page
4.4	● Standard C-profile Part No. 92.42 (can be integrated into KMA)	838
	● C-profile Part No. 92.52 for increased holding force (mounting in front of e-chain®)	838
eel and stainles	s steel clamps - for maximum holding force	Page
	◆ CFX* single, double, triple clamps with standard base	842
	● CFXL* single, double, triple clamps with wide base for increased holding force	843
III OLIN O	● chainfix multi-clamps CFX12*	845
والتراوي	● chainfix multi-clamps CFX16*	846
ainfix tiewrap p	lates - universal, bolted or clip-on	Page
	Option 1A: tiewrap plates as individual parts "series 2000" + cable tiewraps	848
	● Option 1B: tiewrap plates as individual parts "series 3000" + cable tiewraps	849
ainfix tiewrap p	lates - optional variants	Page
rigrifer	● Option 1: tiewrap plates with clip-on connection for C-profile	850
122222	● Option 2: integrated strain relief for R series E2 e-tubes	851
	 Option 3: tiewrap plates for fixed crossbars 	852
-	Option 4: tiewrap plates for openable crossbars	853
U.V - strain reli	ef with innovative honeycomb design for fast assembly	Page
	● 80% faster filling (compared to CFX strain relief), openable	854
ain relief senar	from both sides for assembly in seconds ators - separators with integrated strain relief teeth	Page
an relief separ	For easy strain relief with cable tiewraps	856
	To easy strain relief with cable tiewraps	030
V strain relief ele	ment - stepped strain relief	Page
- 1	 Relieve cable strain easily, for use outside of the e-chain[®] section. 	860
	With stepped strain relief teeth, even for fully enclosed e-tubes	
N - chainfix nu	ggets for C-profile and top-hat (DIN) rail 35	Page
TE I	Option 1: simple and universal cable fixation	861
	(for cable diameters of Ø 20mm and Ø 30mm)	
	Option 2: fastening through clipping onto standard top-hat (DIN) rail 35	861
B - strain relief	connector system, modular and customised	Page
6 6	CFB polymer strain relief connector system, for many cables in a very confined space	862

*Standard material: galvanised steel. Also available as stainless steel version (stainless steel material: 1.4301/AISI 304)





e-chain® Series/system	CFX Clamp, standard	CFXL Clamp, for increased holding force	CFU honeycomb strain relief	CFN chainfix nugget	Strain relief separator	CFV Stepped strain relief	Strain relief can be clipped onto mounting brackets/KMA	Tiewrap plate Series 2000	Tiewrap plate Series 3000	Tiewrap plate with clip-on connection for C-profile	Tiewrap plate for fixed crossbars	Tiewrap plate for openable crossbars	Tiewrap plate for triflex® R and triflex® 2)	Tiewrap plate for E2 e-tubes	Tiewrap plate/ teeth directly moulded on the mounting bracket	CFB strain relief connetor system
E1																
E1.17.021.	_	_	_	-	_	_	_	_	_	_	E1.021.Z	_	_	_	-	_
easy chain®																
E03	_	_	_	_	_	_	_	_	_	_	_	_	_	_	X	_
E04	_	_	_	_	_	_	_	_	_	_	_	_	_	_	X	_
E045/Z045	_	_	_	_	_	_	_	_	_	_	_	_	_	_	X	_
E06/Z06	_	_	_	_	_	_	_	-	_	_	_	_	_	_	X	_
E065/Z065	_	_	_	_	_	_	_	-	_	_	_	_	_	_	X	_
E08/Z08	_	_	_	_	_	_	_	-	_	_	_	_	_	_	X	_
E14/Z14	_	_	_	_	_	_	_	_	_	_	_	_	_	_	X	_
E200/Z200	X 1)	_	_	-	_	_	_	2XXX.ZB	_	_	2050.Z	_	_	_	-	_
E16/Z16	_	_	_	_	_	_	_	_	_	_	_	_	_	_	Х	_
E26/Z26	X 1)	_	_	_	_	_	_	_	3XXX.ZB	_	_	_	_	_	_	_
E300/Z300	X 1)	_	_	_	_	_	_	_	3XXX.ZB	_	_	_	_	_	_	_
zipper																
047	_	_	_	_	_	_	_	_	_	_	_	_	_	_	X	_
07/R07	_	_	_	_	_	_	_	_	_	_	_	_	_	_	X	_
09/R09	_	_	_	_	_	_	_	_	_	_	_	_	_	_	X	_
15/R15	_	_	_	_	_	_	_	_	_	_	_	_	_	_	X	_
17/R17	_	_	_	_	_	_	_	_	_	_	_	_	_	_	X	_
E2 micro																
03	_	_	_	_	-	_	_	_	_	-	_	_	_	_	X	-
04	_	_	_	_	_	_	_	_	_	_	_	_	_	_	X	_
045	_	_	_	_	_	_	_	_	_	_	_	_	_	_	X	_
B07	_	_	_	_	_	_	_	_	_	_	_	_	_	_	X	_
06	_	_	_	_	_	_	_	_	_	_	_	_	_	_	X	_
074	_	_	_	_	_	_	_	_	_	_	_	_	_	_	X	_
094	_	_	_	_	_	_	_	_	_	_	_	_	_	_	X	_
B09	_	_	_	_	_	_	_	_	_	_	_	_	_	_	X	_
08	_	_	_	_	_	_	_	_	_	_	_	_	_	_	X	_
E2 mini																
10	_	_	_	-	_	_	_	_	_	_	_	_	_	_	X	_
11.031	_	_	_	_	_	_	_	_	_	_	_	_	_	_	X	_
11.080	_	_	_	_	_	_	_	_	_	_	_	_	_	_	X	_
11.1/11.2	_	_	_	_	_	_	_	_	_	_	_	_	_	_	X	_
14	_	_	_	_	_	_	_	_	_	_	_	_	_	_	X	_
B15/B15i	_	_	_	-	_	_	-	_	_	_	_	_	-	_	X	_
B17/B17i	_	_	_	-	_	_	_	_	_	_	_	_	-	_	X	_
F17	_	_	_	-	_	_	_	_	_	_	_	_	-	_	X	_
													'			

¹⁾ Assembled in front of the mounting bracket. (CFXL clamps are always assembled before the mounting bracket in a separate C-profile 92.52.XX)



²⁾ Can be found on the product page of each e-chain® series

⁴⁾ For KMA mounting bracket only

⁼ recommended strain relief for selected e-chain®



e-chain [®] Series/system	CFX Clamp, standard	CFXL Clamp, for increased holding force	CFU honeycomb strain relief	CFN chainfix nugget	Strain relief separator	CFV Stepped strain relief	Strain relief can be clipped onto mounting brackets/KMA	Tiewrap plate Series 2000	Tiewrap plate Series 3000	Tiewrap plate with clip-on connection for C-profile	Tiewrap plate for fixed crossbars	Tiewrap plate for openable crossbars	Tiewrap plate for triflex® R and triflex® 2)	Tiewrap plate for E2 e-tubes	Tiewrap plate/ teeth directly moulded on the mounting bracket	CFB strain relief connetor system
E2.1 micro																
E2.10	_	_	_	_	_	_	_	_	_	_	_	_	_	_	X	_
E2.15	_	-	_	_	_	_	_	_	_	_	_	_	_	_	X	_
E2.1																
E2.26	X 1)	X 1)	_	_	26.Z ⁴⁾	_	-	2XXX.ZB	_	_	_	_	_	_	-	_
E2.38	X 1)	X 1)	_	X	_	CFV.42.C	_	2XXX.ZB	3XXX.ZB	_	C.2.522.XXX.ZS	_	_	_	-	_
E2.48	X 1)	X 1)	X 1)	X	_	CFV.42.C	_	_	3XXX.ZB	_	C.2.522.XXX.ZS	_	_	_	_	_
E2/000																
1400/1500	X 1)	X 1)	_	_	21.1.Z	_	_	2XXX.ZB	_	_	_	_	_	_	X	_
1450/1480	X 1)	X 1)	_	_	21.1.Z	_	_	2XXX.ZB	_	_	_	_	_	_	X	_
2400/2500	X 1)	X 1)	_	_	2020.Z	_	_	2XXX.ZB	_	_	2050.Z	_	_	_	_	_
2450/2480	X 1)	X 1)	_	_	2020.ZR	_	_	2XXX.ZB	_	_	_	_	_	_	_	_
2600/2700	X	X 1)	_	X	262.Z	CFV.42.C	_	2XXX.ZB	3XXX.ZB	30XX.ZC	2050.Z	2050.Z	_	_	_	Upon request
2650/2680	X	X 1)	_	X	_	CFV.42.C	_	_	3XXX.ZB	30XX.ZC	_	2050.Z ³⁾	_	_	_	Upon request
3400/3500	X	X 1)	X 1)	X	301.Z	CFV.42.C	_	_	3XXX.ZB	30XX.ZC	30XX.Z	30XX.ZS	_	_	_	Upon request
3450/3480	X	X 1)	X 1)	X	34501.Z	CFV.42.C	_	_	3XXX.ZB	30XX.ZC	_	30XX.ZS ³⁾	_	_	_	Upon request
255	_	-	_	_	_	_	_	2XXX.ZB	_	_	_	-	_	_	_	_
E2R100																
R117/118	X 1)	X 1)	_	_	_	_	_	2XXX.ZB	_	_	_	_	_	_	_	_
R157/158	X 1)	X 1)	_	_	1585.01.Z	_	_	_	_	_	_	_	_	_	_	_
R167/168	X 1)	X 1)	X 1)	_	1685.01.Z	_	_	_	_	_	_	-	_	_	_	_
E2R																
R48	X 1)	X 1)	_	_	481.ZR	_	_	2XXX.ZB	_	_	_	_	_	_	_	_
R58	X 1)	X 1)	_	_	_	_	_	_	_	_	_	_	_	5850.Z	_	_
R68	X 1)	X 1)	X 1)	_	_	_	_	_	_	_	_	-	_	30XX.Z	_	_
R2.1																
R2.26	X 1)	X 1)	_	_	R2.26.Z	CFV.R2.26.Z	_	_	_	_	_	_	_	_	_	_
R2.40	X 1)	X 1)	_	_	R2.40.Z	CFV.R2.40.Z	_	_	_	_	_	_	_	_	_	_
R2.48	X 1)	X 1)	X 1)	_	_	CFV.R2.48.Z	_	_	3XXX.ZB	30XX.ZC	_	_	_	_	_	_
R2.75	X 1)	X 1)	_	_	_	CFV.80.C	_	_	3XXX.ZB	30XX.ZC	_	_	_	_	_	_
RX																
RX32	_	-	_	_	_	_	X	_	_	_	-	-	_	_	_	Χ
RX40	_	_	_	_	_	_	X	_	_	_	_	_	_	_	_	Χ
RX48	_	_	_	_	_	_	X	_	_	_	_	_	_	_	_	Χ
RX56	_	_	_	-	-	_	Upon request	-	_	_	-	-	-	_	-	X

¹⁾ Assembled in front of the mounting bracket. (CFXL clamps are always assembled before the mounting bracket in a separate C-profile 92.52.XX)

²⁾ Can be found on the product page of each e-chain® series

³⁾ Half e-tube only

⁴⁾ For KMA mounting bracket only

⁼ recommended strain relief for selected e-chain®



e-chain® Series/system	CFX Clamp, standard	CFXL Clamp, for increased	CFU honeycomb strain relief	CFN chainfix nugget	Strain relief separator	CFV Stepped strain relief	Strain relief can be clipped onto mounting	Tiewrap plate Series 2000	Tiewrap plate Series 3000	Tiewrap plate with clip-on connection	Tiewrap plate for fixed crossbars	Tiewrap plate for openable crossbars	Tiewrap plate for triflex® R and triflex® 2)	Tiewrap plate for E2 e-tubes	Tiewrap plate/ teeth directly moulded on the	CFB strain relief connetor
E4.41		holding force					brackets/KMA			for C-profile					mounting bracket	system
E4.1L	26.0	37.0				0=1/0/11/5										
E4.31L/R4.31L	X 1)	X 1)	_	_	31.Z	CFV.31.N15	_	_		_	_	_	_	_	_	
E4.38L/R4.38L	X	X 1)		X	38.Z	CFV.42.C	_	_	3XXX.ZB	30XX.ZC	_	C622.100.ZS	_	_	_	X
E4.48L/R4.48L	X	X 1)	X 1)	Χ	48.Z / 48.ZS	CFV.42.C	_	_	3XXX.ZB	30XX.ZC	_	C622.100.ZS	_	_	_	X
E4.64L	X	X 1)	-	X	-	CFV.42.C	-	-	3XXX.ZB	30XX.ZC	_	_	-	_	_	X
E4Q				ı												
E4Q.34/E4Q.34 New	X	X 1)	_	Χ	_	CFV.42.C	_	_	3XXX.ZB	30XX.ZC	_	_	_	_	_	_
E4Q.44/E4Q.44 New	X	X 1)	X 1)	Χ	_	CFV.42.C	_	_	3XXX.ZB	30XX.ZC	_	_	_	_	_	X
E4Q.58/E4Q.58 New	X	X 1)	_	Χ	_	CFV.80.C	_	_	3XXX.ZB	30XX.ZC	_	_	_	_	_	X
E4Q.82/E4Q.82 New	X	X 1)	-	Х	_	CFV.80.C	_	-	3XXX.ZB	30XX.ZC	-	_	-	_	_	Х
E4.1																
E4.21	X 1)	X 1)	_	_	T2103.Z	_	_	2XXX.ZB	_	_	_	_	_	_	-	_
E4.28/R4.28	X 1)	X 1)	_	_	28.Z / 28.ZT	_	_	2XXX.ZB	_	_	_	2050.Z	_	_	_	
E4.32/H4.32/R4.32	X	X 1)	_	Х	_	CFV.42.C	_	_	3XXX.ZB	30XX.ZC	_	3850.ZS	_	_	_	X
E4.42/H4.42/R4.42	X	X 1)	X 1)	Х	_	CFV.42.C	_	_	3XXX.ZB	30XX.ZC	_	3850.ZS	_	_	_	X
E4.56/H4.56/R4.56	X	X 1)	_	Х	-	CFV.80.C	_	_	3XXX.ZB	30XX.ZC	-	45XX.ZS	_	_	_	Х
E4.80/H4.80/R4.80	X	X 1)	_	Х	-	CFV.80.C	_	_	3XXX.ZB	30XX.ZC	-	45XX.ZS	_	_	_	Х
E4.112	X 1)	X 1)	_	_	_	_	_	_	3XXX.ZB	-	-	45XX.ZS	-	-	_	Х
E4.162	X 1)	X 1)	_	_	_	_	_	_	3XXX.ZB	_	_	_	_	_	_	X
800	X 1)	X 1)	_	_	_	_	_	_	3XXX.ZB	_	_	_	_	_	_	_
840	X 1)	-	_	_	_	_	_	-	-	_	_	_	_	_	_	-
E4/light																
14040/14140/18840	X	X 1)	_	Χ	_	_	_	_	3XXX.ZB	30XX.ZC	_	45XX.ZS	_	_	_	X
14240/14340	X	X 1)	_	Χ	_	_	_	_	3XXX.ZB	30XX.ZC	_	3850.ZS	_	_	_	Χ
14550/14650/19050	X	X 1)	_	Х	_	_	_	_	3XXX.ZB	30XX.ZC	_	45XX.ZS	_	_	_	Х
15050/15150/19850	X	X 1)	_	_	_	_	_	_	3XXX.ZB	30XX.ZC	_	45XX.ZS	_	_	_	Χ
15250/15350	X	X 1)	_	_	_	_	Upon re quest	_	3XXX.ZB	30XX.ZC	_	3850.ZS	_	_	_	Χ
1640/R1608	X	X 1)	_	_	_	_	Upon re quest	_	3XXX.ZB	_	_	45XX.ZS	_	_	_	_
YE																
YE.42 New	X 1)	X 1)	_	_	_	_	_	_	_	_	_	3850.ZS	_	_	_	_
YE.56 New	X 1)	X 1)	_	_	_	_	_	_	_	_	_	45XX.ZS	_	_	_	_

¹⁾ Assembled in front of the mounting bracket. (CFXL clamps are always assembled before the mounting bracket in a separate C-profile 92.52.XX)

²⁾ Can be found on the product page of each e-chain® series

³⁾ Half e-tube only

⁴⁾ For KMA mounting bracket only

⁼ recommended strain relief for selected e-chain®



e-chain® Series/system	CFX Clamp, standard	CFXL Clamp, for increased holding force	CFU honeycomb strain relief	CFN chainfix nugget	Strain relief separator	CFV Stepped strain relief	Strain relief can be clipped onto mounting brackets/KMA	Tiewrap plate Series 2000	Tiewrap plate Series 3000	Tiewrap plate with clip-on connection for C-profile	Tiewrap plate for fixed crossbars	Tiewrap plate for openable crossbars	Tiewrap plate for triflex® R and triflex® 2)	Tiewrap plate for E2 e-tubes	Tiewrap plate/ teeth directly moulded on the mounting bracket	CFB strain relief connetor system
Т3																
T3.29	-	-	-	_	E6.29.02.Z	-	20XX.ZB	-	-	_	-	-	_	-	_	-
E3																
E3.10	_	_	_	_	_	_	E3.00.020	_	_	_	_	_	_	_	_	_
E3.15	_	_	_	_	_	_	E3.00.020	_	_	_	_	_	_	_	_	_
E3.22	-	-	_	_	_	_	E3.00.020	_	_	_	-	_	_	_	_	-
E6.1																
E61.29/EF61.29	X 1)	X 1)	_	_	E6.29.02.Z	_	_	2XXX.ZB	_	_	_	_	_	_	_	_
E61.35	X 1)	X 1)	_	_	E6.35.02.Z	_	_	2XXX.ZB	_	_	_	_	_	_	_	X
E61.40	X	X 1)	_	X	E6.40.02.Z	_	-	2XXX.ZB	_	_	_	_	_	_	-	X
E61.52	X	X 1)	_	X	_	_	_	_	3XXX.ZB	30XX.ZC	_	2050.Z	_	_	_	X
E61.62	X	X 1)	_	X	_	_	_	_	3XXX.ZB	30XX.ZC	_	3850.ZS	_	_	_	X
E61.80	X	X 1)	_	X	_	_	-	_	3XXX.ZB	30XX.ZC	-	45XX.ZS	_	_	_	Χ
E6																
E6.29	X 1)	X 1)	_	_	E6.29.02.Z	_	_	2XXX.ZB	_	_	_	_	_	_	_	
R6.29	X 1)	X 1)	_	_	_	_	_	2XXX.ZB	_	_	_	_	_	_	_	
E6.35	X 1)	X 1)	_	_	E6.35.02.Z	_	_	2XXX.ZB	_	_	_	_	_	_	_	Χ
E6.40	X	X 1)	_	X	E6.40.02.Z	_	_	2XXX.ZB	_	_	_	_	_	_	_	X
E6.52	X	X 1)	_	X	_	_	_	_	3XXX.ZB	30XX.ZC	_	2050.Z	_	_	_	X
R6.52	X	X 1)	_	X	_	_	_	_	3XXX.ZB	30XX.ZC	_	_	_	_	_	X
E6.62	X	X 1)	_	X	_	_	_	-	3XXX.ZB	30XX.ZC	_	3850.ZS	_	-	_	X
E6.80L	X	X 1)	_	X	_	_	_	_	3XXX.ZB	30XX.ZC	_	45XX.ZS	_	_	_	Χ
e-skin®																
SK28	_	_	_	_	_	_	2000.077.ZB	_	_	_	_	_	_	_	_	_
SK40	-	_	_	_	_	_	2000.077.ZB	_	_	_	_	-	_	-	_	_
triflex® R																
TRC	X 1)	X 1)	_	_	_	_	_	_	_	_	_	_	X	_	_	_
TRC	X 1)	X 1)	_	_	-	_	_	_	_	_	_	_	X	_	-	_
TRCF	X 1)	X 1)	_	_	_	_	_	_	_	_	_	_	X	_	-	_
TRL	X 1)	X 1)	_	_	_	_	_	_	_	_	_	_	X	_	_	_
TRLF	X 1)	X 1)	_	_	_	_	_	_	_	_	_	_	X	_	_	_
triflex®																
easy triflex®	X 1)	-	-	_	-	-	_	-	_	_	_	-	E33X.XX.2	-	-	
triflex®	X 1)	_	_	_	_	_	_	_	_	_	_	_	33X.XX	_	_	

¹⁾ Assembled in front of the mounting bracket. (CFXL clamps are always assembled before the mounting bracket in a separate C-profile 92.52.XX)

²⁾ Can be found on the product page of each e-chain® series

³⁾ Half e-tube only

⁴⁾ For KMA mounting bracket only

⁼ recommended strain relief for selected e-chain®

chainfix strain relief | Parameters | Overview

	chainfix relief		• •					
		CFX - clamps	Tiewrap plates - bolted, clip-on	CFU.V - with innovative honeycomb design	CFN nuggets	Strain relief sep- arators	CFV - strain relief element	CFB - strain relief connector system
	Recommended standard for the following e-chains®:	E4, E6, for all KMA* with C-profile *Polymer metal mounting bracket	easy chain®, E2/000, E2 e-tubes, E4, E6	E2.48, 3400/3500, 3450/3480, R68, R167/168, R2.48, E4.48L/R4.48L, E4.42/H4.42/R4.42, E61.52, E6.52/R6.52	For all KMA* with C-profile or top-hat (DIN) rail 35 *Polymer metal mounting bracket	E2/000, E2 e-tubes, E6, T3	E2/000, R2.1, E4.1L, E4.1	E4, E6, for all KMA* with C-profile *Polymer metal mounting bracket
•	When to use this strain relief?	Standard for high accelerations, loads and demanding applications. For many cables, large cable diameters and stacked cables. For long travels, cranes, offshore, machine tools, high speeds and hydraulic cables.	accelerations. For unsup- ported, gliding, hanging and standing applications in general machinery and ma-	CFU.V strain relief with innovative honeycomb design for fast assembly and high holding force. Openable from both sides. Easy positioning of cables for a variable filling. Cables with different diameters can be strain-relieved easily in one layer. Different attachment options in front of the e-chain®, strain relief can be screwed in from above and below.	Cost-effective, fast strain relief for simple application with small spaces and medium accelerations. Also available as individual parts for fixed applications, such as in cabinets, etc.	Combination of separator and strain relief, ideal for small spaces. For applications with medium accelerations. For small cable diameters. Ideal for e-tubes. For machine tools and automation.	For both in e-chains® and e-tubes. Stepped strain relief for use outside of the e-chain® cross section - even with different connectors. Easy to retrofit. Simple installation into top-hat rail 15 (TS92.31) or C-profile on KMA mounting brackets.	Space-saving, modular strain relief with many cables in confined spaces. For applications with high accelerations and loads, e.g. in machine tools.
	When not to use it?	No limitation	For large cable diameters	For high loads and large cable diameters	For high loads	For high loads	For high loads	No limitation
Prope	rties							
	oly time index	+	+	+++	+-	+	++	+-
	ble tensile strength	++	_	+	_	_	_	+
Price in		•••	•••	•••	•••	•••	•••	•••
Modula	•	yes	yes	yes	yes	yes	yes	yes (special fabrication)
Dynami	ics	high to very high	high	medium	high	high	medium	high to very high

low price category medium price category highest price category





chainfix strain relief | Tests and proof

Standard C-profile Part No. 92.42.XXX

- For all igus® CFX clamps and KMA mounting brackets with C-profile option
- Standard material galvanised steel
- Also available as stainless steel* version
- Length tolerances for C-profiles of ±1mm possible!

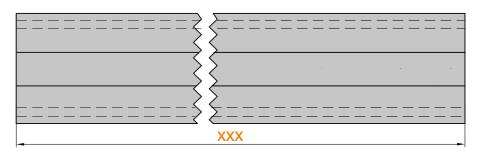
Complete Part No. with the required length XXX in mm. Example:92.42.075 for 75mm.

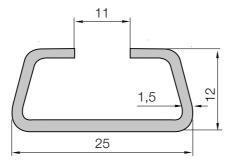
*For stainless steel material AISI 304, please add index .E. Example:92.42.075.E



Standard C-profile Part No. 92.42. For standard applications

Can be integrated into KMA with C-profile option!





Optional | For heavy-duty applications

C-profile Part No. 92.52.XXX

- For all igus® CFXL clamps
- With increased holding force even for harsh applications
- Standard material galvanised steel
- Also available as stainless steel* version
- Length tolerances for C-profiles of ±5mm possible!

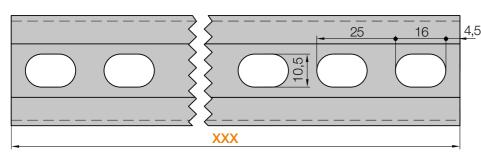
Complete Part No. with the required length XXX in mm. Example:92.52.075 for 75mm.

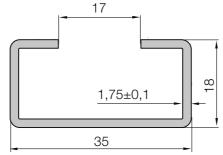
*For stainless steel material AISI 304, please add index .E. Example:92.52.075.E



C-profile Part No. 92.52 | For increased holding force for harsh applications

Always assembled in front of the e-chain®. Cannot be integrated into KMA!






igus® chainfix strain relief devices are tested in the in-house igus® laboratory under real-world conditions, taking many parameters into account

Whether under the influence of fluids like water or oil, or at different ambient temperatures. The interaction of chainfix systems with different jacket materials of cables and hoses plays a big role in the in-house test program.



igus® tensile strength test CFX clamps with stacker saddle. Conclusion: the tensile strength of igus® chainfix clamps is three times higher when compared with conventional strain relief




Test: comparison of three different strain reliefs. Conclusion: triple tensile strength of igus® chainfix clamps when compared with conventional products



Tensile strength tests with chainflex® cables



Tensile strength tests of igus® chainfix tiewrap plate with cable tiewraps.



chainfix clamps - fitted quickly and securely

cables stacked

above one another

• New: now also cost-effective strain relief for large hose and cable diameters - new sizes for cable diameters 42mm - 46mm and 46mm - 50mm are available

installation height,

space-saving

dynamic applications

- chainfix clamps with up to 15mm reduced installation height compared to conventional clamps due to optimised housing height
- Tested in the igus® laboratory up to 3.5 times higher force absorption compared to conventional clamps
- Easy to read the part number and mark indicating the correct installation direction
- Space and time-saving assembly

into igus® KMA

mounting bracket

- Delivery options for complete systems with cables and preassembled strain relief
- Improved base for easier fit into the C-profile
- Simple assembly with hex head set screw
- High strength for dynamic applications with improved stacker elements
- Built-in ribs on the stacker elements give secure grip on the cables
- Optional: CFXL clamps for increased holding force for heavy-duty applications (Note: CFXL clamps are always assembled in front of the e-chain®. They cannot be integrated into KMA mounting brackets with C-profile option!)

Available from stock. Ready to ship in 24 - 48hrs.*

*The delivery times indicated correspond to the average time until the ordered goods are dispatched.

chainfix strain relief | Clamps

Product range and materials

- Steel clamp: clamp and screw black painted steel
- Stainless steel clamp: clamp and screw: blank (material AISI 304)
- Stacker elements: bottom saddle and stacker saddle (igumid G material)
- Steel C-profile available (material galvanised steel)
- Stainless steel C-profile available (material AISI 304)

Installation height

If the e-chain® glides on itself for long travels, the screw heads of the strain relief at the fixed end of the e-chain® must have a distance of at least 10mm from the top of the e-chain®. As a result, many strain relief elements described here may not be suitable for use at the fixed end on long gliding e-chains®. For unsupported e-chains® strain relief elements can always be safely used.



Please note

- Ideally, the cables should be secured at both ends of the e-chain® with strain relief. As a minimum they need to be attached at the moving end of the e-chain®!
- When using chainfix clamps on C-profiles in the mounting bracket for series E4.38L/R4.38L, E4Q.34/H4Q.34, E4.32/H4.32/R4.32 (also for the classic series 280/290/R770, 2828/2928/R7728) a shortened bottom saddle must be used. For shortened bottom saddles supplement Part No. with index "K". Example: **CFX12.1K**



CFX - chainfix housing with reduced height



Save both time and space during installation with igus® chainfix clamps

For the following iaus® series

E2.1

- E2.38
- E2.48

E2/000

- 2600/2700/2650/2680
- 3400/3500/3450/3480

E4.1L

- E4.38L/R4.38L
- E4.48L/R4.48L
- E4.64L

E4Q

- E4Q.34/H4Q.34
- E4Q.44/H4Q.44
- E4Q.58/H4Q.58
- E4Q.82/H4Q.82

E4.1

- E4.32/H4.32/R4.32
- E4.42/H4.42/R4.42
- E4.56/H4.56/R4.56
- E4.80/H4.80/R4.80
- E4.112/R4.112
- E4.162

E4/light

- 14040/14140/18840
- 14240/14340
- 14550/14650/19050
- 15050/15150/19850
- 15250/15350

E6.1

- E61.40
- E61.52
- E61.62
- E61.80

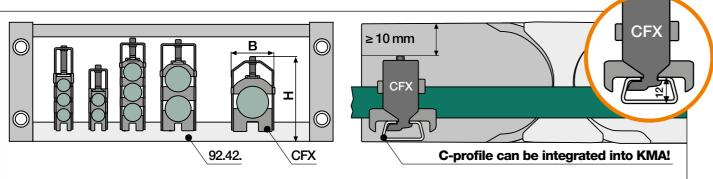
E6

- E6.40
- E6.52/R6.52
- E6.62
- E6.80L
- E6.80



chainfix strain relief | CFX clamps

Now even for larger hose and cable diameters New



The H dimension in the tables is based on the maximum cable diameter. Cables with smaller diameters may result in a lower overall clamp housing heights. Tightening torque for CFX clamps 1.5Nm.



CFX | Standard clamps with standard base

(suitable for C-profile 92.42.XXX, can be integrated into KMA with C-profile option)

Single clamp housing, incl. bottom saddle

Part No.	Part No.	≤Ø	B+2	Н	Part No.	Part No.	≤Ø	B+2	Н
Steel	Stainless steel*	[mm]	[mm]	[mm]	Steel	Stainless steel*	[mm]	[mm]	[mm]
CFX12.1	CFX12.1.E	06 - 12	16	54	CFX30.1	CFX30.1.E	26 - 30	34	71
CFX14.1	CFX14.1.E	12 - 14	18	50	CFX34.1	CFX34.1.E	30 - 34	38	75
CFX16.1	CFX16.1.E	14 - 16	20	52	CFX38.1	CFX38.1.E	34 - 38	42	79
CFX18.1	CFX18.1.E	16 - 18	22	54	CFX42.1	CFX42.1.E	38 - 42	46	83
CFX20.1	CFX20.1.E	18 - 20	24	56	CFX46.1	CFX46.1.E	42 - 46	51	115 New
CFX22.1	CFX22.1.E	20 - 22	26	58	CFX50.1	CFX50.1.E	46 - 50	55	121 New
CFX26.1	CFX26.1.E	22 - 26	30	67		*Stail	nless steel m	aterial: A	AISI 304



- Bottom saddle
- **3** Stacker saddle



Double clamp housing, incl. bottom and stacker saddles


Part No.	Part No.	≤Ø	B+2	Н	Part No.	Part No.	≤Ø	B+2	Н
Steel	Stainless steel*	[mm]	[mm]	[mm]	Steel	Stainless steel*	[mm]	[mm]	[mm]
CFX12.2	CFX12.2.E	06 - 12	16	72	CFX22.2	CFX22.2.E	20 - 22	26	90
CFX14.2	CFX14.2.E	12 - 14	18	74	CFX26.2	CFX26.2.E	22 - 26	30	109
CFX16.2	CFX16.2.E	14 - 16	20	78	CFX30.2	CFX30.2.E	26 - 30	34	117
CFX18.2	CFX18.2.E	16 - 18	22	82	CFX34.2	CFX34.2.E	30 - 34	38	125
CFX20.2	CFX20.2.E	18 - 20	24	86					



*Stainless steel material: AISI 304

Triple clamp housing, incl. bottom and stacker saddles

Part No.Stee	Part No.Stain-	≤Ø	B+2	Н	Part No.Stee	Part No.Stain-	≤Ø	B+2	Н
	less steel*	[mm]	[mm]	[mm]		less steel*	[mm]	[mm]	[mm]
CFX12.3	CFX12.3.E	06 - 12	16	100	CFX18.3	CFX18.3.E	16 - 18	22	108
CFX14.3	CFX14.3.E	12 - 14	18	96	CFX20.3	CFX20.3.E	18 - 20	24	114
CFX16.3	CFX16.3.E	14 - 16	20	102	CFX22.3	CFX22.3.E	20 - 22	26	120



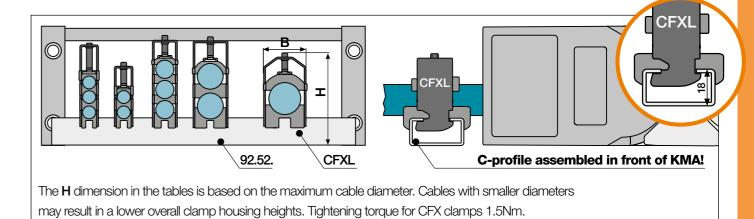
*Stainless steel material: AISI 304



Suitable C-profile for CFX clamps ► Page 838

chainfix strain relief | Optional CFXL clamps

Now even for larger hose and cable diameters New



CFXL | Clamps with wide base for increased holding force

Suitable for C-profile 92.52.XXX, C-profile always assembled in front of the e-chain®. Cannot be integrated into KMA)

Single clamp housing, incl. bottom saddle

J		,		•••••					
Part No.	Part No.	≤Ø	B+2	Н	Part No.	Part No.	≤Ø	B+2	Н
Steel	Stainless steel*	[mm]	[mm]	[mm]	Steel	Stainless steel*	[mm]	[mm]	[mm]
CFXL12.1	CFXL12.1.E	06 - 12	16	60	CFXL30.1	CFXL30.1.E	26 - 30	34	77
CFXL14.1	CFXL14.1.E	12 - 14	18	56	CFXL34.1	CFXL34.1.E	30 - 34	38	81
CFXL16.1	CFXL16.1.E	14 - 16	20	58	CFXL38.1	CFXL38.1.E	34 - 38	42	85
CFXL18.1	CFXL18.1.E	16 - 18	22	60	CFXL42.1	CFXL42.1.E	38 - 42	46	89
CFXL20.1	CFXL20.1.E	18 - 20	24	62	CFX46.1	CFX46.1.E	42 - 46	51	122 Ne
CFXL22.1	CFXL22.1.E	20 - 22	26	64	CFX50.1	CFX50.1.E	46 - 50	55	125 Ne
CFXI 26.1	CFXI 26.1.F	22 - 26	30	73		*Stai	nless steel m	aterial: A	AISI 304

v	Cla	amp	
$\overline{}$	_		

- Bottom saddle
- Stacker saddle



chainfix

Double clamp housing, incl. bottom and stacker saddles

Part No.	Part No.	≤Ø	B+2	Н	Part No.	Part No.	≤Ø	B+2	Н
Steel	Stainless steel*	[mm]	[mm]	[mm]	Steel	Stainless steel*	[mm]	[mm]	[mm]
CFXL12.2	CFXL12.2.E	06 - 12	16	78	CFXL22.2	CFXL22.2.E	20 - 22	26	86
CFXL14.2	CFXL14.2.E	12 - 14	18	80	CFXL26.2	CFXL26.2.E	22 - 26	30	115
CFXL16.2	CFXL16.2.E	14 - 16	20	84	CFXL30.2	CFXL30.2.E	26 - 30	34	123
CFXL18.2	CFXL18.2.E	16 - 18	22	86	CFXL34.2	CFXL34.2.E	30 - 34	38	131
CFXL20.2	CFXL20.2.E	18 - 20	24	92					



*Stainless steel material: AISI 304

Triple clamp housing, incl. bottom and stacker saddles

Part No.	Part No.	≤Ø	B+2	Н	Part No.	Part No.	≤Ø	B+2	Н
Steel	Stainless steel*	[mm]	[mm]	[mm]	Steel	Stainless steel*	[mm]	[mm]	[mm]
CFXL12.3	_	06 - 12	16	106	CFXL18.3	_	16 - 18	22	114
CFXL14.3	_	12 - 14	18	102	CFXL20.3	_	18 - 20	24	120
CFXL16.3	_	14 - 16	20	108	CFXL22.3	_	20 - 22	26	126

*Stainless steel material: AISI 304





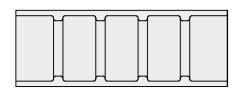


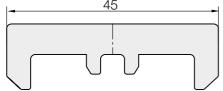
Stacker elements for CFX and CFXL clamps

- Built-in ribs for secure grip on cables
- Optimised stacker saddle, captive due to 10 locking spring and with 2 spring groove for an easy and precise installation
- Conventional stacker saddle
- Long contact surface improves the clamp's stability
- More secure due to high strength



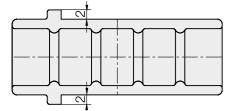
CGXX | Bottom saddle to fit into the clamp housing as an individual part







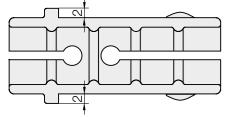
CDXX | Conventional stacker saddles for all double and triple clamps as an individual part

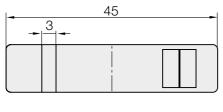






CD.XX.C Optimised stacker saddles for all double and triple clamps as an individual part







CGXX	CDXX	CDXX.C	For	≤Ø	CGXX	CDXX	CDXX.C	For	≤Ø
Bottom	Stacker	Stacker	clamp	[mm]	Bottom	Stacker	Stacker	clamp	[mm]
saddle	saddle	saddle			saddle	saddle	saddle		
CG12	CD12	CD.12.C	CFX/CFXL12.X	06 - 12	CG26	CD26	CD.26.C	CFX/CFXL26.X	22 - 26
CG14	CD14	CD.14.C	CFX/CFXL14.X	12 - 14	CG30	CD30	CD.30.C	CFX/CFXL30.X	26 - 30
CG16	CD16	CD.16.C	CFX/CFXL16.X	14 - 16	CG34	CD34	CD.34.C	CFX/CFXL34.X	30 - 34
CG18	CD18	CD.18.C	CFX/CFXL18.X	16 - 18	CG38	_	_	CFX/CFXL38.X	34 - 38
CG20	CD20	CD.20.C	CFX/CFXL20.X	18 - 20	CG42	_	_	CFX/CFXL42.X	38 - 42
CG22	CD22	CD.22.C	CFX/CFXL22.X	20 - 22					

Please note: When using chainfix clamps on C-profile in the mounting bracket for series E4.38L/R4.38L, E4Q.34/H4Q.34, E4.32/H4.32/R4.32 a shortened bottom saddle has to be used. For shortened bottom saddles supplement Part No. with index "K". Example: CFX12.1K

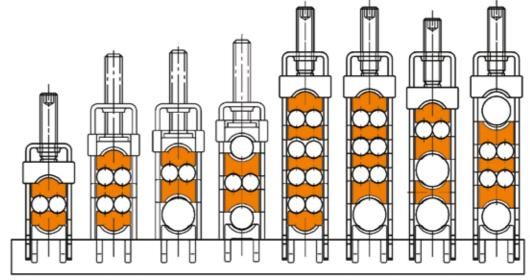
chainfix strain relief | Multi-clamps

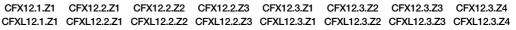
CFX12 - multi-clamps

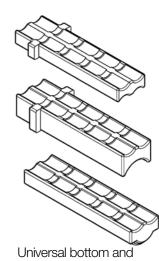
- More modular options of the proven igus® chainfix strain system
- Universal strain relief for various assembly options
- Save both time and space during installation
- Cost-effective, compact and modular
- For cable diameters from 6mm to 12mm



CFX12 | Multi-clamps, universal strain relief







stacker saddles

CFX12 | Multi-clamps, universal strain relief

Part No.Type	CDA.4/4-8	CD4/4	CD.4/4-8	CD12	≤ Ø [mm]
CFX12.1.Z1 / CFXL12.1.Z1	2 x	_	_	_	6
CFX12.2.Z1 / CFXL12.2.Z1	2 x	1 x	_	_	6
CFX12.2.Z2 / CFXL12.2.Z2	1 x	_	1 x	_	6 + 12
CFX12.2.Z3 / CFXL12.2.Z3	_	_	2 x	_	6+8
CFX12.3.Z1 / CFXL12.3.Z1	2 x	3 x	_	_	6
CFX12.3.Z2 / CFXL12.3.Z2	1 x	2 x	1 x	_	6 + 12
CFX12.3.Z3 / CFXL12.3.Z3	1 x	_	1 x	1 x	6 + 12
CFX12.3.Z4 / CFXL12.3.Z4	_	1 x	2 x	_	6 + 10

Standard material: galvanised steel. For the stainless steel version (material 1.4301/AISI 304), please add the part number with index .E. Example: Part No. CFX.12.3.Z1.E

SD-CAD, configurators, service life calculation and more ▶ www.igus.eu/chainfix



Suitable C-profiles for CFX clamps ▶ Page 838



chainfix strain relief | Multi-clamps

CFX16 - multi-clamps

- Very versatile, infinite assembly options
- CFX clamps with standard base
- Optional CFXL clamps with wide base for increased holding force available
- Save both time and space during installation
- Cost-effective, compact and modular
- Maximum cable or hose diameters: 8 to 16mm



CFX16 | Multi-clamps, universal strain relief

CFX16.2.Z4

CFXL16.2.Z4

CFX16.3.Z1

CFXL16.3.Z1

CFX16.3.Z2

CFXL16.3.Z2

CFX16.3.Z3

CFXL16.3.Z3

Stacker saddles - individual parts | Maximum cable or hose diameter


CFX16.2.Z3


CFXL16.2.Z3

CFX16.2.Z2

CFXL16.2.Z2

Part No.Type	CDA.8/8-16	CD.8/8	CD.8/8-16	CD.16	≤ Ø [mm]
CFX16.1.Z1 / CFXL16.1.Z1	2 x	_	_	_	8
CFX16.2.Z1 / CFXL16.2.Z1	2 x	1 x	_	_	8
CFX16.2.Z2 / CFXL16.2.Z2	1 x	_	1 x	_	8 + 16
CFX16.2.Z3 / CFXL16.2.Z3	_	_	2 x	_	8 + 15
CFX16.2.Z4 / CFXL16.2.Z4	_	1 x	2 x	_	8 + 10
CFX16.3.Z1 / CFXL16.3.Z1	2 x	3 x	_	_	8
CFX16.3.Z2 / CFXL16.3.Z2	1 x	3 x	1 x	_	8 + 16
CFX16.3.Z3 / CFXL16.3.Z3	1 x	1 x	2 x	1 x	8 + 16







You can find assembly videos for chainfix clamps online at ▶ www.igus.eu/chainfix



CFX16.1.Z1

CFXL16.1.Z1

CFX16.2.Z1

CFXL16.2.Z1



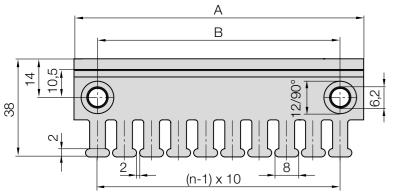
Option 1A: chainfix tiewrap plate series 2000

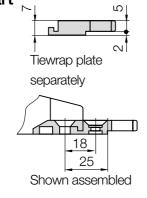
Available as an individual component

- Screwed on KMA with C-profile (KMA = polymer metal mounting bracket)
- Can be clipped onto some mounting brackets
- Can be used as an individual part in switchgear cabinets or in the assembly of machines



Series 2000 | Tiewrap plate as an individual part





Part No.Tiewrap plate	Number	Α	В	С	Centre bore
	of teeth [n]	[mm]	[mm]	[mm]	- = no / + = yes
2020.ZB*	3	30	15	_	_
2030.ZB	4	40	20	_	_
2040.ZB	5	50	30	_	_
2050.ZB	6	58	40	_	_
2070.ZB	8	80	60	_	_
2090.ZB (= 2030.ZB + 2040.ZB)**	9	90	_	_	_
2100.ZB	10	100	80	_	_
2125.ZB (= 2050.ZB + 2050.ZB)**	12	120	_	_	_

*Not suitable for E4.21.030. series **Strain relief consisting of 2 tiewrap plates

Cable tiewraps as individual parts

Part No. cable tiewraps	Width x length	≤Ø	Holding force
100-piece bag	[mm]	[mm]	[N]
CFB.001	4.8 x 150	36	222 N

For the following igus® series

easy chain®

● E200/Z200

E2.1

● E2.26

E2/000

- 1400/1500/1450/1480
- 2400/2500/2450/2480
- **255**

E2R100

● R117/R118

E2R

■ R48

E4.1

● E4.21

E6.1

● E61.29/EF61.29

- E61.35
- E61.40

E6

- E6.29/R6.29
- E6.35
- E6.40

chainfix strain relief | Tiewrap plates | Universal

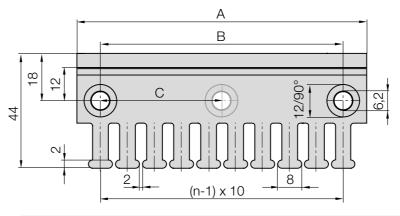
Option 1B: chainfix tiewrap plate Series 3000

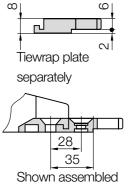
Available as an individual component

- Screwed on KMA with C-profile (KMA = polymer metal mounting bracket)
- Can be clipped onto some mounting brackets
- Can be used as an individual part in switchgear cabinets or in the assembly of machines



Series 3000 | tiewrap plate as an individual part





Part No.Tiewrap plate	Number	Α	В	С	Centre bore
	of teeth [n]	[mm]	[mm]	[mm]	- = no / + = yes
3050.ZB	5	50	30		_
3075.ZB	7	75	55	_	
3100.ZB	10	100	80	_	_
3115.ZB	11	115	95	_	_
3125.ZB	12	125	105	_	
3150.ZB	15	150	130	_	_
3175.ZB	17	175	155	_	_
3200.ZB	20	200	180	90	+
3225.ZB	22	225	205	102.5	+
3250.ZB	25	250	230	115	+

Cable tiewraps as individual parts

Part No. cable tiewraps	Width x length	≤Ø	Holding force
100-piece bag	[mm]	[mm]	[N]
CFB.001	4.8 x 150	36	222 N



For the following igus® series

easy chain®

- E26/Z26
- E300/Z300

E2.1

- E2.38
- E2.48 E2/000
- 2600/2700/2650/2680
- 3400/3500/3450/3480

E4.1L

- E4.38L/R4.38L
- E4.48L/R4.48L
- E4.64L

E4Q

- E4Q.34/H4Q.34
- E4Q.44/H4Q.44
- E4Q.58/H4Q.58
- E4Q.82/H4Q.82

E4.1

- E4.32/H4.32/R4.32
- E4.42/H4.42/R4.42
- E4.56/H4.56/R4.56
- E4.80/H4.80/R4.80
- E4.112/R4.112
- E4.162
- 800
- 840

E4/light

- 14040/14140/18840
- 14240/14340
- 14550/14650/19050
- 15050/15150/19850
- 15250/15350
- 1640/1608

E6.1


- E61.52
- E61.62
- E61.80

E6

- E6.52/R6.52 ● E6.62
- E6.80L

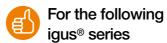
Option 1: chainfix tiewrap plates with clip-on connection for C-profile

- Can be clipped into the KMA C-profile
- Easy to assemble without any screws
- Easy to remove with screwdriver but secure when in use
- Can be used as an individual part in switchgear cabinets or in the assembly of machines



Option 1 | Tiewrap plate for C-profile

Part No.Tie-	Width	Number	For
wrap plate	[mm]	of teeth	series
3050.ZC	50	5	For all mounting brackets with C-profile
3075.ZC	75	7	For all mounting brackets with C-profile



C-profile

 For all mounting brackets with C-profile

chainfix strain relief | Tiewrap plates | Optional

Option 2: integrated strain relief for R series E2 e-tubes

- Strain relief integrates completely into the e-tube
- Easy to assemble without any screws
- Can be used as an individual part in switchgear cabinets or in the assembly of machines



Option 2 | Tiewrap plate for R series E2 e-tubes

Part No.Tie-	Width	Number	For	
wrap plate	[mm]	of teeth	series	
3050.Z*	50	5	R68	
3075.Z	75	7	R68	
5850.Z	46	4	R58	
5835.Z	32	3	R58	for series 58.050. <i>Bi</i> 50 only.

*Only possible from e-chain® width 100mm and large



For the following igus® series



● R58 ● R68

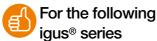
Option 3: tiewrap plates for fixed crossbars

- Can be clipped on fixed crossbars
- For use with many harnessed cables
- If the KMA is too small for C-profile
- Easy to assemble without any screws



Option 3 | Tiewrap plate for fixed crossbars

Part No.Tie-	Width	Number	For
wrap plate	[mm]	of teeth	series
2050.Z	60	6	E/Z200, 2400/2500, 2600/2700
3050.Z	50	5	3400/3500
3075.Z	74	7	3400/3500
C.2.522.050.ZS Ne	ew 48	4	E2.38, E2.48
C.2.522.065.ZS	63	6	E2.38, E2.48
C.2.522.075.ZS	73	7	E2.38, E2.48



igus® series	
easy chain®	
● E200/Z200	
E2.1	
● E2.38	
● E2.48	
E2/000	
◆ 2400/2500	
● 2600/2700	
● 3400/3500	

chainfix strain relief | Tiewrap plates | Optional

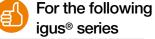
Option 4: chainfix tiewrap plates for openable crossbars

- Can be clipped on openable crossbars
- For use with many harnessed cables
- If the KMA is too small for C-profile
- Easy to assemble without any screws



Option 4 | Tiewrap plate for openable crossbars

Part No.Tie-	Width	Number	For
wrap plate	[mm]	of teeth	series
2050.Z	60	6	2600/2700/2650, E4.28, E61.52, E6.52
3035.ZS	35	3	3400/3500/3450
3050.ZS	50	5	3400/3500/3450
3075.ZS	75	7	3400/3500/3450
3850.ZS	48	5	E4.32/H4.32, E4.42/H4.42,
			14240/14340, 15250/15350, E61.62, E6.62
3875.ZS New	74	7	E4.32/H4.32, E4.42/H4.42,
			14240/14340, 15250/15350, E61.62, E6.62
4550.ZS		5	E4.56/H4.56, E4.80/H4.80, E4.112,
	74		14040/14140,14550/14650,
			15050/15150, E61.80, E6.80L, E6.80, 1640
4575.ZS		7	E4.56/H4.56, E4.80/H4.80, E4.112,
	80		14040/14140, 14550/14650,
			15050/15150, E61.80, E6.80L, E6.80, 1640
C622.100.ZS		8	E4.38L, E4.48L



E2/000

- 2600/2700/2650
- 3400/3500/3450

E4.1L

- E4.38L
- E4.48L

E4.1

- E4.28
- E4.32/H4.32
- E4.42/H4.42
- E4.56/H4.56
- E4.80/H4.80
- E4.112

E4/light

- 14040/14140
- 14240/14340
- 14550/14650
- 15050/15150
- 15250/15350
- **●** 1640

E6

- E6.52
- E6.62
- E6.80L
- E6.80

E6.1

- E61.52
- E61.62
- E61.80

chainfix strain relief elements | Honeycomb strain relief CFU.V Honeycomb strain relief | Product range

CFU.V strain relief with innovative honeycomb design for fast assembly and high holding force.

- 80% faster filling (compared to CFX strain relief), openable from both sides for assembly in seconds
- Flexible honeycomb design for increased holding force
- Tribologically optimised honeycomb design for the best hold
- Different cables with diameters from 2mm to 17mm can be strain-relieved without problems
- Cables can be replaced easily
- Easy positioning of cables
- CFU.V cannot be attached to mounting bracket, but has to be installed beforehand on-site



CFU.V | Honeycomb strain relief | Product range

Part No.CFU.V	Bi	Height	For
	[mm]	[mm]	series
CFU.V.64.40.100.25.01	100	62	See table on the right
CFU.V.64.40.125.25.01	125	62	See table on the right
CFU.V.64.40.150.25.01	150	62	See table on the right
CFU.V.64.40.175.25.01	175	62	See table on the right
CFU.V.64.40.200.25.01	200	62	See table on the right
CFU.V.64.40.225.25.01	225	62	See table on the right
CFU.V.64.40.250.25.01	250	62	See table on the right
CFU.V.64.40.275.25.01	275	62	See table on the right
CFU.V.64.40.300.25.01	300	62	See table on the right
CFU.V.64.40.325.25.01	325	62	See table on the right
CFU.V.64.40.350.25.01	350	62	See table on the right
CFU.V.64.40.375.25.01	375	62	See table on the right
CFU.V.64.40.400.25.01	400	62	See table on the right



For the following iqus® series

E2.1

E2.48

E2/000

3400/3500/3450/3480

R2.1

● R2.48

E2R100

167/68

E2R

● R68

E4.1L

● E4.48L/R4.48L

E4.1

● E4.42/H4.42/R4.42

E6.1

● E61.52*

E6

● E6.52/R6.52*

*Available upon request. Delivery time upon request.



reddot design award winner 2018



Installation note: 80% faster (compared to CFX strain relief) for different cable types in different chambers, fully flexible, with strong holding force and easy assembly.

chainfix strain relief elements | Honeycomb strain relief CFU.V Honeycomb strain relief | Assembly instruction | Design



Remove the top side with a hexagon wrench, openable from both sides ...



... fill the CFU.V honeycomb with different cables (with diameters from 2mm to 17mm)



Close the top side ...



... and screw the top side down with a hexagon wrench



An installation video can be found on the Internet at

▶ www.igus.eu/cfu-honeycomb

chainfix strain relief | Clip-on solutions

Product range | Installation dimensions

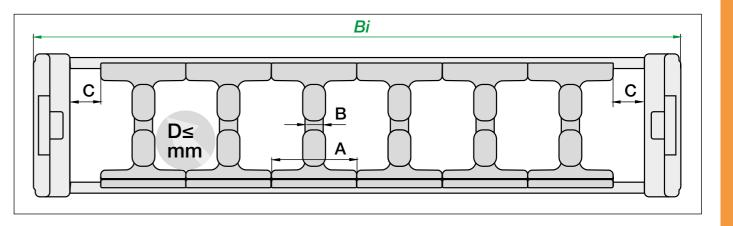
Strain relief separators - separators with integrated strain relief teeth

- To be fitted at the first and last e-chain® link
- For restricted space conditions
- Easy to assemble without any screws
- lacktriangle The number n depends on the selection of the cables (diameter, type) and the available space





Strain relief separators are assembled either at the first or last e-chain® link. Alternatively they can be fitted within the e-chain® as an intermediate strain relief



Strain relief separator | Product range | Installation dimensions

Part No.	For	Number	Α	В	С	D
	series	of teeth	[mm]	[mm]	[mm]	[mm]
26.Z*	E2.26	6	12	3	_	7
21.1.Z	1400/1500	4	10	4	_	6
2020.Z	2400/2500	2	10	4	_	6
2020.ZR	2450/2480	4	10	4	_	6
262.Z	2600/2700	3	10	4	_	6
301.Z	3400/3500	3	18	4	_	14
34501.Z	3450/3480	6	14	4	_	10
1585.01.Z	R157/R158	6	22	4	_	18
1685.01.Z	R167/R168	8	22	4	_	18
481.ZR	R48	4	10	3.5	10	6.5
R2.26.Z	R2.26/R2.26i	4	10	3	_	6
R2.40.Z	R2.40/R2i.40	8	12	3	_	7
31.Z	E4.31L/R4.31L	4	9	4	6	6
38.Z	E4.38L/R4.38L	4	14	4.5	8	15
48.Z	E4.48L/R4.48L	4	14	4.5	8	20
48.ZS	E4.48L/R4.48L	4	14	4.5	8	20
T2103.Z	E4.21	2	8	4	1	4
28.Z	E4.28	4	10	4	_	6
28.ZT	R4.28	4	10	4	15	6
E6.29.02.Z	T3.29	2	8	4	1	4
E6.29.02.Z	E6.29/E61.29	2	8	4	1	4
R6.29.02.Z	R6.29	2	10	4	10	4
E6.35.02.Z	E6.35/E61.35	3	8	4	1	4
E6.40.02.Z	E6.40/E61.40	3	13	4	_	8

*For KMA mounting bracket only

For the following igus® series

chainfix

E2.1

● E2.26

E2/000

- 1400/1500
- 2400/2500
- 2450/2480
- 2600/2700
- 3400/3500 ● 3450/3480

E2R100

- R157/R158
- R167/R168

E2R

● R48

R2.1

- R2.26/R2i.26
- R2i.40/R2i.40

E4.1L

- E4.31L/R4.31L
- E4.38L/R4.38L
- E4.48L/R4.48L

E4.1

- E4.21
- E4.28/R4.28

T3

● T3.29

E6.1

- E61.29/EF61.29
- E61.35
- E61.40

E6

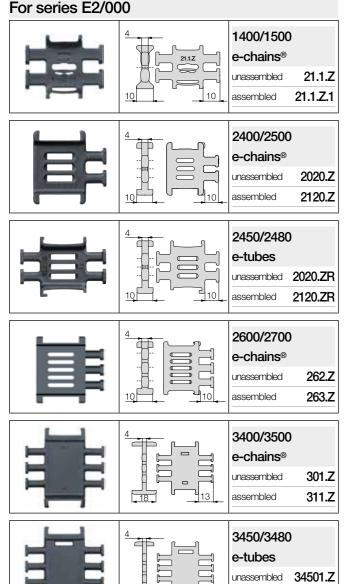
- E6.29
- R6.29
- E6.35
- E6.40




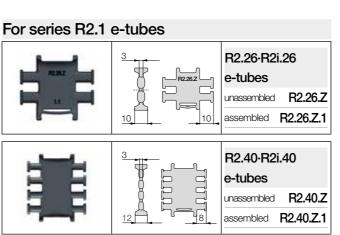
ssembled **E6.29.12.Z**

chainfix strain relief | Clip-on solutions

Strain relief separator | Overview





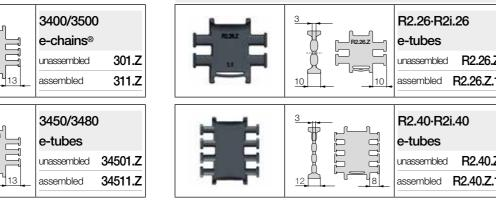


R48

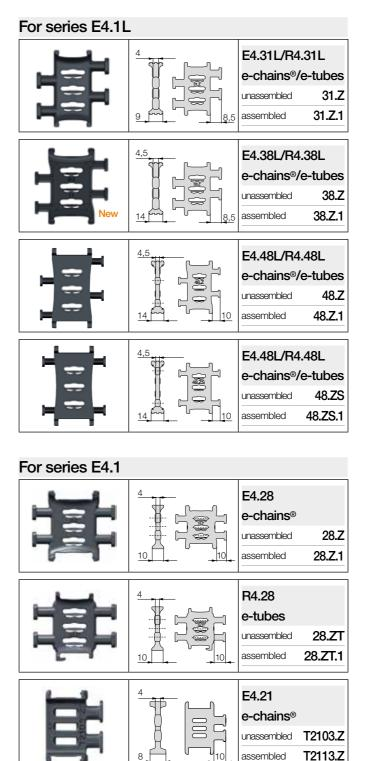
e-tubes

481.ZR

482.ZR

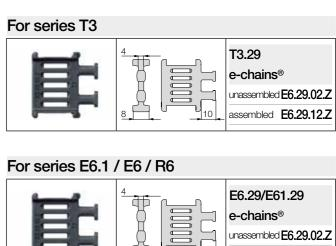


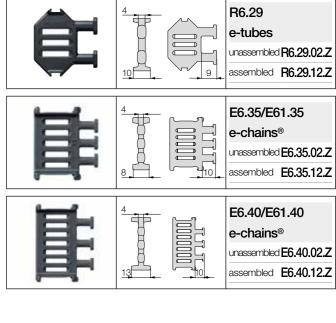




chainfix strain relief | Clip-on solutions


Strain relief separator | Overview





CFV strain relief element - for a stepped strain relief for use outside of the e-chain® section

- Easy strain relief for cables, even in fully enclosed tubes and with different connectors
- For e-chains® and e-tubes
- Subsequent installation into KMA mounting bracket or top-hat (DIN) rail 15 (TS92.31) possible



CFV | Strain relief elements with tiewrap teeth

Part No.	For	Inner height	
	series	hi [mm]	use in
CFV.31.N15	E4.31L/R4.31L	31	Top-hat (DIN) rail 15 (TS92.31
12 CFUSINIS 11,6			
CFV.R2.26.Z	R2.26	26	KMA*
10 CFV.R226Z 25,5			
CFV.R2.40.Z	R2.40	40	KMA*
12 39			
CFV.42.C	2600/2700/2650/2680	35	KMA*
	3400/3500/3450/3480	45	KMA*
	E4Q.34/H4Q.34	32	KMA*
	E4.32/H4.32/R4.32	32	KMA*
CFV.42.C	E4Q.44/H4Q.44	42	KMA*
16 28	E4.42/H4.42/R4.42	42	KMA*
	E4.38L/R4.38L	38	KMA*
	E4.48L/R4.48L	48	KMA*
CFV.80.C	R2.75	75	KMA*
	E4.64L	64	KMA*
	E4Q.58/H4Q.58	56	KMA*
CFV.80.C	E4.56/H4.56/R4.56	56	KMA*
CFV.80.C			
16 CFV.80.C	E4Q.82/H4Q.82	80	KMA*

For the following igus® series

E2/000

- 2600/2700
- 2650/2680
- 3400/3500
- 3450/3480

R2.1

- R2.26
- R2.40

E4.1L

- E4.31L/R4.31L
- E4.38L/R4.38L
- E4.48L/R4.48L
- E4.64L

E4Q

- E4Q.34/H4Q.34
- E4Q.44/H4Q.44
- E4Q.58/H4Q.58
- E4Q.82/H4Q.82

E4.1

- E4.32/H4.32/R4.32
- E4.42/H4.42/R4.42
- E4.56/H4.56/R4.56
- E4.80/H4.80/R4.80



CFV stepped strain relief element easily clipped in from above

chainfix strain relief | Clip-on solutions

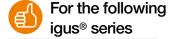
Option 1: CFN nuggets for C-profile **Option 2:** CFN nuggets for top-hat (DIN) rail 35

- Universal cable fixation in C-profile or clip onto a standard top-hat (DIN) rail 35
- Simple strain relief with cable tiewraps
- Very little space required
- Easy to assemble without any screws and tools
- Adjustable to every e-chain[®] filling



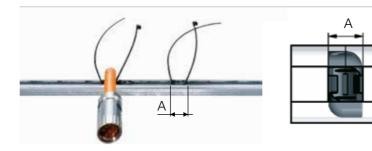
Option 1 | CFN nuggets for C-profile

Part No.	For C-profiles	≤Ø	Α	
Nugget		[mm]	[mm]	
CFN.20	92.42 /92.42 E	20	10.8	
CFN.30.52	92.52 /92.52 E	30	16.4	



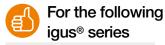
C-profile


 For all mounting brackets with C-profile



Option 2 | CFN nuggets for top-hat (DIN) rail 35

Part No.	For	≤Ø	Α	
Nugget	top-hat (DIN) rails	[mm]	[mm]	
CFN.20.N35	Top-hat (DIN) rail 35	20	20	











chainfix strain relief | Strain relief connector system

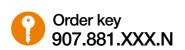
CFB strain relief connector system - polymer, modular, can be mounted into the C-profile

- Customised strain relief solutions can be offered
- 2 options available, cost-effective and strong
- Fast assembly with bolted connection
- Can be mounted in the mounting bracket or in front of the
- Customised production from 1 piece



CFB strain relief connector system | Series 907.881

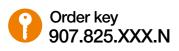
Parts list	Part No.	Quantity
Description		
Outer fixing block	CFB20.1	Nx2
2 Clamping bar	907.881.1.XXX	2
Threaded bolt with plate	907.825.2.LLL	2
4 Hexagon nut M8	MAT 0040012	2
6 C-profile (part of KMA)	92.42.XXX	1
6 Strain relief block	Customer-specific	1





CFB strain relief connector system | Series 907.825

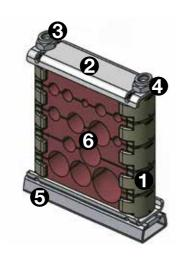
 Description Outer fixing block CFB20.1 N x 2 Clamping bar 907.825.1.XXX 2 	tity
2 Clamping bar 907.825.1.XXX 2	2
Threaded bolt with plate 907.825.2.LLL 3	
4 Hexagon nut M8 MAT 0040012 3	
G C-profile (part of KMA) 92.42.XXX 1	
6 Strain relief block Customer-specific 1	
Test Strain relief block Customer-specific 1	
1 Inner fixing block CFB20.2 N	

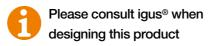


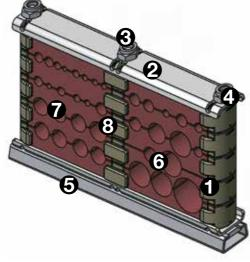
N = Number of layers of fixing blocks XXX = Bi - 3mm (mounting bracket) Part No. with version 825

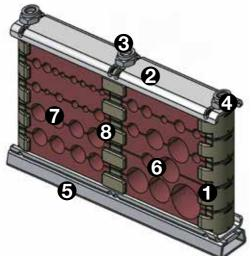


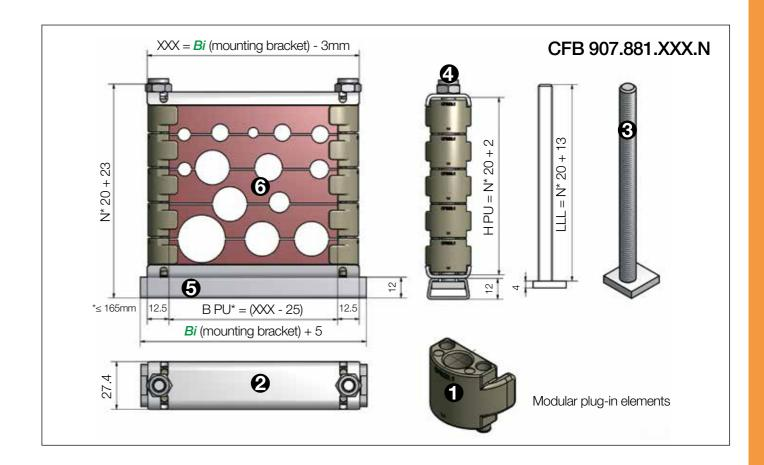
Please consult igus® when designing this product

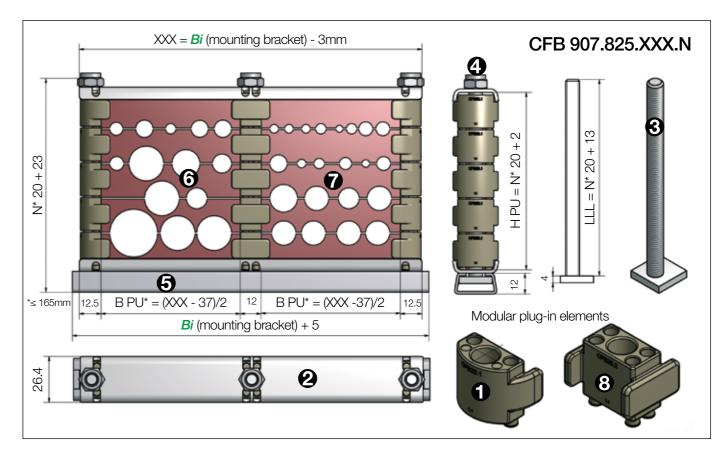
















Delivery time upon request, due to customer-specific fabrication!

3D-CAD, configurators, service life calculation and more ▶ www.igus.eu/chainfix